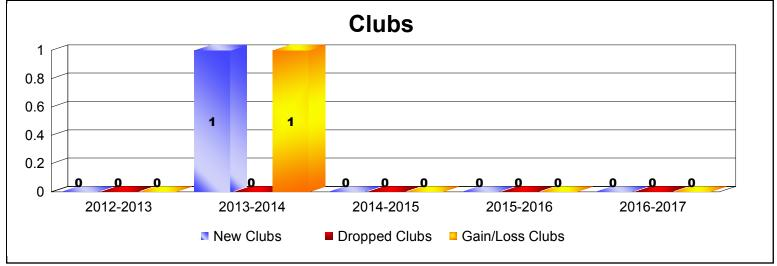
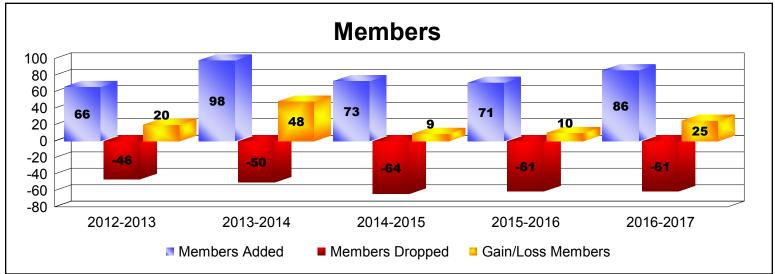
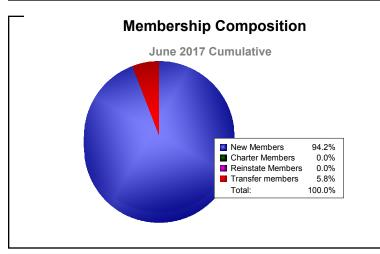
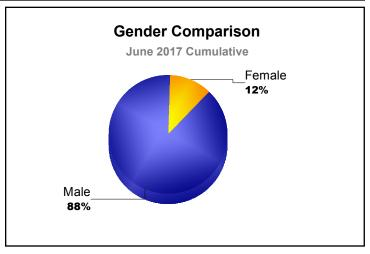
District 111BO As of June 2017 Cumulative

Year	New Clubs	Dropped Clubs	Gain/ Loss Clubs	New Members	Charter Members	Reinstate Members	Transfer Members	Total Member Added	Total Members Dropped	Gain/ Loss Members
2012-2013	0	0	0	60	0	1	5	66	-46	20
2013-2014	1	0	1	49	46	0	3	98	-50	48
2014-2015	0	0	0	67	0	2	4	73	-64	9
2015-2016	0	0	0	62	0	0	9	71	-61	10
2016-2017	0	0	0	81	0	0	5	86	-61	25
Average	0	0	0	64	9	1	5	79	-56	22









MBR0065 Page 1 of 1 7/21/2017 12:50:52PM